

Best Practices in HP's Supply Chain Visibility

Chris Kanning Director, Supply Chain Collaboration Solutions Global Operations Supply Chain

© 2005 Hewlett-Packard Development Company, L.P. The information contained herein is subject to change without notice



Content

- HP Today
- HP's Supply Chain
- HP's Supply Chain Visibility Examples
- Discussion

HP today



- Fortune 11 company, with \$89 billion annual run rate
- \$7 billion in organic growth in FY05
- #1 or #2 in virtually every market, customer segment and region
- >21,000 patents, 650 products introduced last year
- Growing profits in every business with better balance
- \$15 billion in cash, generating \$8 billion in cash from operations annually



HP Supply Chain

hp

92



HP Supply Chain

A fast, flexible, cost-efficient link between our product portfolio & our customers

Broadest portfolio of IT products/ services in the world

>650 intro 2004
200,000 SKUs
25,000 patents

World's Largest IT Supply Chain (\$51B)

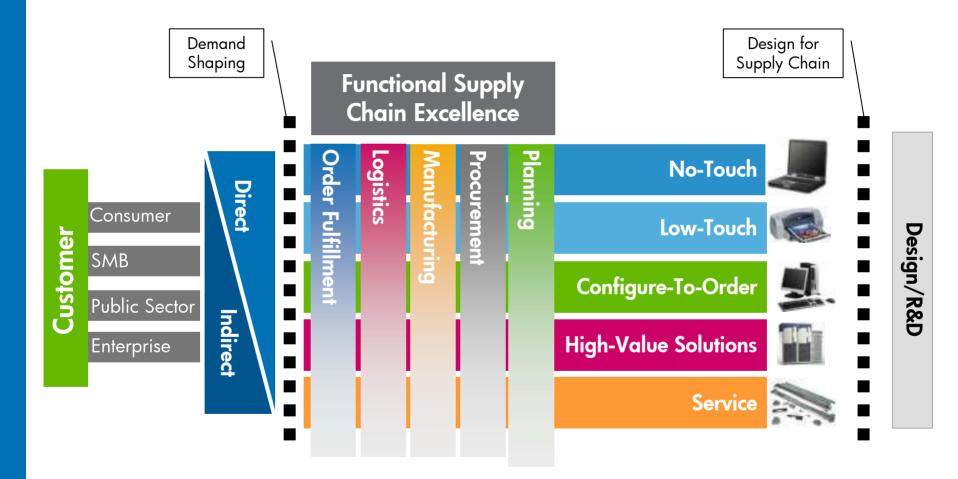
- 32 manufacturing plants
- 88 distribution hubs
- 700 suppliers
- 119 logistic partners

Broadest customer base in the technology industry

- 1 billion customers
- 178 countries
- Direct & indirect



Supply Chain Strategy Overview

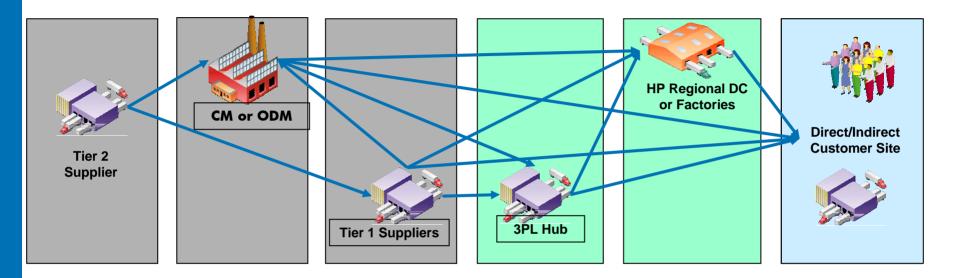


Supply Chain Visibility





Visibility solutions

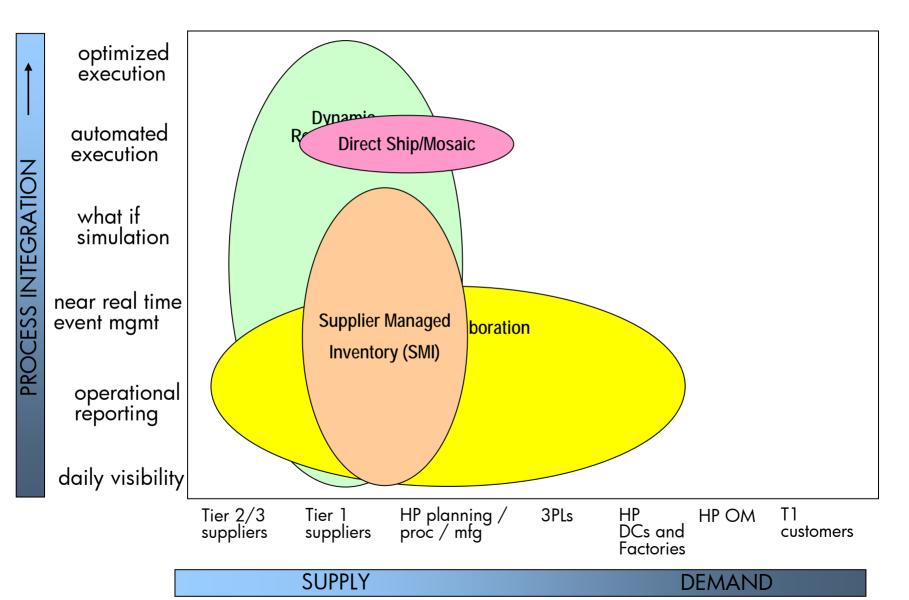


Benefits to HP:

- Reduced inventory-related costs
- Improved material availability; improved Total Customer Experience (TCE)

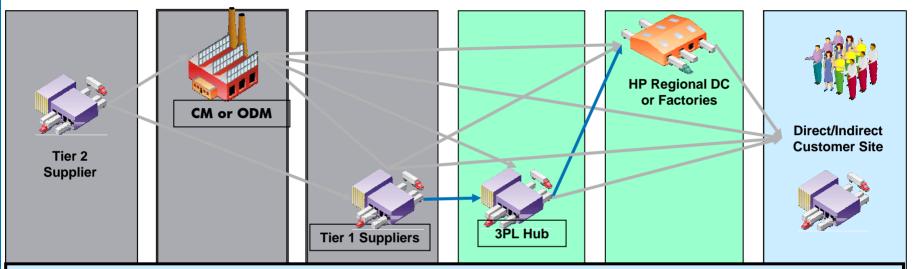
Collaboration Matrix / Solution Strategy







Visibility solutions: ESS Supplier Managed Inventory



Functionality Summary – Demand/Supply matching, inventory positioning, and PO management

Visibility Types:

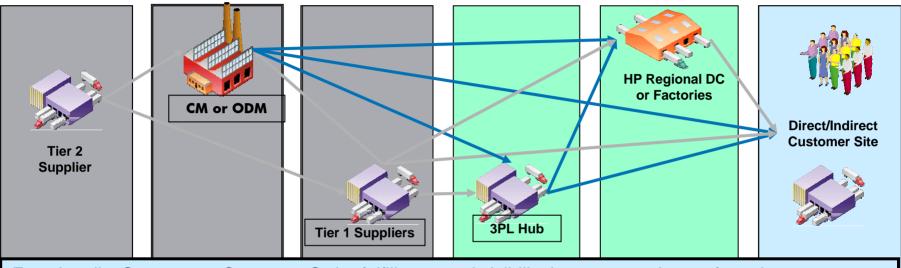
- 1. Visibility to HP forecast, Supplier commits, and Purchase Order data
- 2. Visibility to inbound shipments & receipts data
- 3. Visibility to current & projected inventory levels at 3PL Hub and HP manufacturing
- 4. Visibility to consumption plan

Usage: 229 suppliers

Geographies: All Regions



Visibility solutions: ESS and PSG Direct Ship/Mosaic



<u>Functionality Summary</u> – Customer Order fulfillment and visibility in outsourced manufacturing environment

Visibility Types:

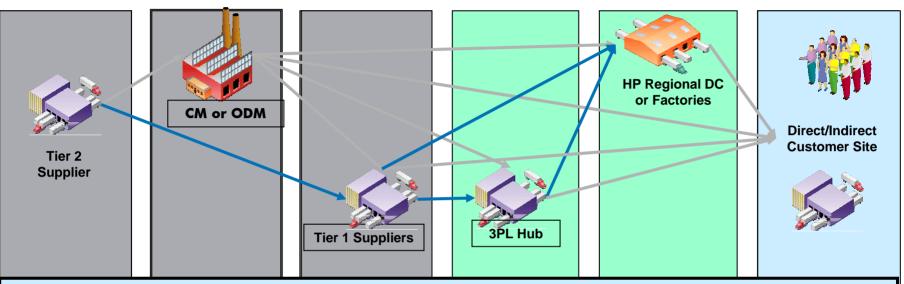
- 1. Customer order status
- 2. CM/ODM/3PL purchase order
- 3. CM/ODM/3PL invoicing

Usage: 80 partners

Geographies: All Regions



Visibility solutions: IPG Dynamic Replenishment



<u>Functionality Summary</u> – Demand/Supply matching and automated dynamic inventory positioning

Visibility Types:

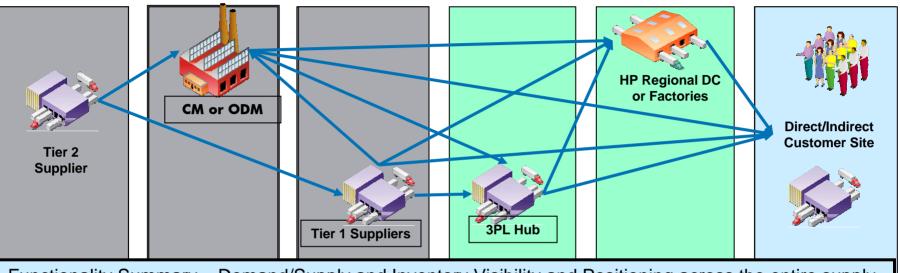
- 1. Visibility to Replenishment Plan
- 2. Visibility to inbound shipments & receipts data
- 3. Visibility to current & projected inventory levels at consuming and producing sites

Usage: 12 suppliers

Geographies: All Regions



Visibility Solutions: PSG Supplier Collaboration



<u>Functionality Summary</u> – Demand/Supply and Inventory Visibility and Positioning across the entire supply chain.

Visibility Types:

- 1. Visibility to forecast & commits data
- 2. Visibility to shipments (inbound & outbound) & receipts data
- 3. Visibility to current & projected inventory levels at all locations
- 4. Visibility to aggregated order backlog both released & unreleased sales orders

<u>Usage:</u> Monitors; 5 suppliers; expansion to begin in 2007

Geographies: NA in production, EMEA & AP scheduled 2H06

Discussion



